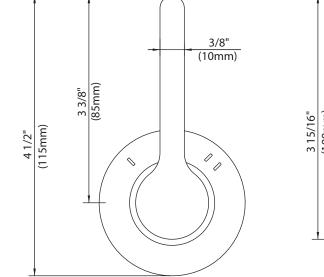
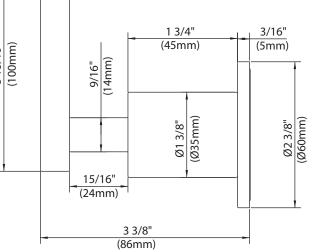


## DIMENSIONAL DATA SHEET

DATE: 15 July 2014 No: A66F096 K1-1011 TWO-WAY LEVER WALL DIVERTER TRIM ONLY, TO SUIT R1-4000 ROUGH.

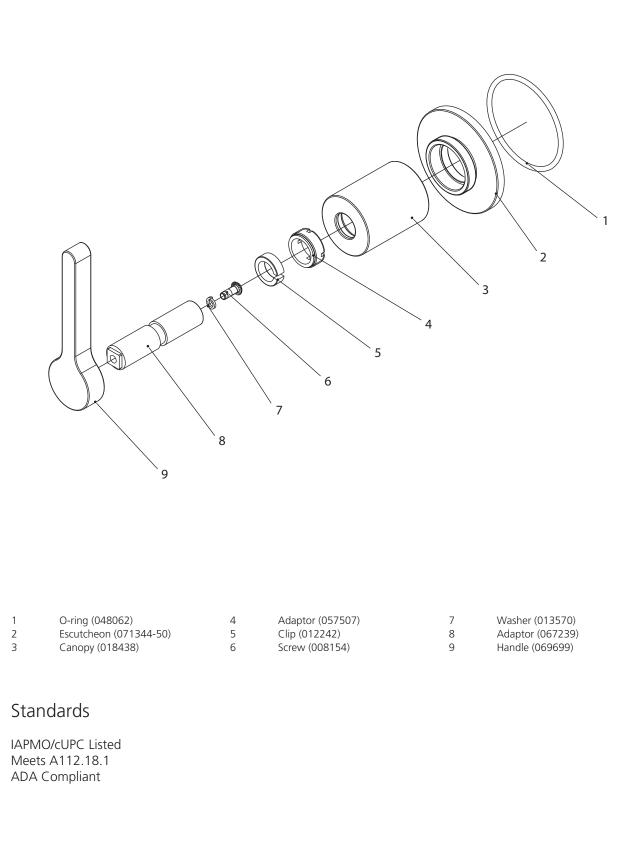




DIMENSIONS IN INCHES & MILLIMETRES

## K1-1011

TWO-WAY LEVER WALL DIVERTER TRIM ONLY, TO SUIT R1-4000 ROUGH.



Please note :

Final achievable flow rate is dependent on the outlets fitted, see relevant outlets (spouts, roses, sprays) for fully assembled product flow rate.